Newtec Newtec

Description

The USS0202 Universal Redundancy Switch is a state-of-the-art product designed to provide a cost effective and scalable 1+1 and N+1 protection scheme for a wide variety of equipment such as modulators, demodulators, modems and converters.

The USS0202 set of advanced features allows optimizing the switching time and implementing efficient protection schemes.

The USS0202 meets simple and complex demanding protection requirements by operating and controlling up to 36 switching modules embedded in the main unit, or, for complex configurations, in up to seven USS0203 extension units.

Grouping of subgroups of devices and switches allows 1 USS system to monitor and configure several independent redundancy setups thereby allowing a compact solution for covering redundancy needs of a complex setup.

Switching can be done automatically through alarm contacts, manually through the front panel, a dedicated webGUI, or remotely via a monitoring and control system.

When the automatic mode is activated, the USS0202 monitors continuously the protected devices. In case of alarm on one of those, the USS0202 triggers a redundancy switch towards the spare device, according to rules defined by the set of parameters governing the switching operation.

The USS0202 is easy to install, configure, control and operate. Its SNMP interface allows simple integration into NMS systems. The USS0202 also allows defining a large set of switching behaviours through the use of a limited set of parameters.

The USS0202 provides a wide range of switching capabilities for almost any input and output signals used in satellite communications. The range of switchable signals include ASI or IP, as well as IF, L-band or RF band signals.

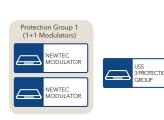
Key Features

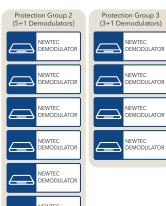
- Switchable signals: ASI, IP, IF, L-band and RF-band
- Logical GbE Switching for interfacing with IP modems
- User-configurable switching logic
- Standalone operation or easily integrated into NMS systems via SNMP
- GUI with synoptic view
- Frontpanel interface for monitoring and manual operation
- Automatic or manual operational mode
- Automatic Switch Back
- Main & Extension Unit for supporting up to 36 switching modules
- Scalable from 1+1 to 16+1 redundancy configurations
- Dual redundant power supply with monitoring
- Fully integrated with Newtec Equipment for easing operations
- Copy the full configuration from a Newtec device or exclude some parameters at your choice
- Support of third party devices via alarm contact monitoring
- Ability to protect independent groups of devices
- Easy operation
- · Flexible deployment and device hot replacement

Applications

Redundancy setups in uplinks or receive stations in the context of Broadcast, IP Trunking or any other application where satellite related earth equipment is deployed in a failsafe, redundant setup.


Example Configurations







PECIFICATION



Related Products

- M6100 Broadcast Satellite Modulator
- MDM6100 Broadcast Satellite Modem
- MDM6000 Satellite Modem

Main interface switches

IF (50 OHM, DC - 270 MHZ) (OPTIONAL)

BNC (F) - 50 Ohm DC - 270 MHz Connectors Frequency < 2 dB Insertion loss > 50 dB (300 MHz) Isolation

Signal

IF (75 OHM, DC - 270 MHZ) (OPTIONAL)

BNC (F) - 75 Ohm Connectors DC - 270 MHz Frequency < 2 dB Insertion loss > 50 dB (300 MHz) Isolation Signals IF, video, G.703, ASI, SDI

L-BAND (50 OHM, DC-2.5 GHZ) (OPTIONAL)

BNC (F) - 50 Ohm DC - 2.5 GHz Connectors Frequency > 18 dB (L band) Return loss < 0.5 dBInsertion loss Isolation > 75 dB (L band) Signals L-band

L-BAND (TOGGLE, 50 OHM, DC-2.15 GHZ) (OPTIONAL)

SMA (F) - 50 Ohm DC - 2.15 GHz Connectors Frequency > 14 dB (L band) Return loss Insertion loss < 2.0 dB> 50 dB (L band) Isolation Signals L-band

L-BAND (75 OHM, DC - 2.5 GHZ) (OPTIONAL)

BNC (F) - 75 Ohm Connectors Frequency DC - 2.5 GHz > 18 dB Return loss Insertion loss < 0.5 dBIsolation > 75 dBL-band, HD-SDI Signals

L-BAND (50 OHM, DC - 18 GHZ) (OPTIONAL)

SMA (F) - 50 Ohm DC - 18 GHz Connectors Frequency Return loss > 18 dB (L band) >13 dB (RF) < 0.5 dBInsertion loss > 75 dB (L band) Isolation >60 dB (RF) L-band, RF Signals

OPTICAL, SC, SINGLE MODE (OPTIONAL)

2 x duplex SC receptacles Connector

-30dBm Minimum input power -15dBm Minimum output power

Wavelength

Compliancy SONET OC3 & SDH STM1 (S1.1)

Signal

OPTICAL, SC, MULTI MODE (OPTIONAL)

Connector 2 duplex SC receptacles

Minimum input power -30dBm Minimum output power -23.5dBm 1300 nm Wavelength

ATM Forum UNI SONET OC-3 Multimode Compliancy

Fiber Physical layer specification

 Signal SDH

HSSI (OPTIONAL)

Connectors 25 pin sub-D (F) Switch type 2 inputs/2 outputs

2 positions: straight & cross-over

DC - 52 MHz Frequency Isolation > 30 dB (balanced)

Other switching modules for audio signals,

wave guides and data signals are available upon request.

Input interface splitters

IF SPLITTER (OPTIONAL)

BNC (F) - 75 Ohm Connector (in, out) Frequency 40 - 1000 MHz Insertion loss < 5dBIsolation > 15dB

L-BAND SPLITTER (OPTIONAL)

Connector (in, out) F(F) - 75 Ohm 950 - 2150 MHz Frequency Insertion loss < 6dB Isolation > 15dB

Generic

MONITOR AND CONTROL INTERFACES (VIA THE MAIN UNIT)

- Web server GUI (HTTP) via web browser
- Diagnostics report, alarm log (HTTP)
- Control of Newtec devices with RMCP over TCP/IP
- SNMP v.2c/MIB

Physical (main and extension units)

- 1RU, width: 19", depth 51 cm, 6 kg
- Dual Power supply: 100-240 Vac, 105 VA, 47-63 Hz
- Temperature:
 - Operational: 0°C to 40°C
 - Storage: -40 to +70°C
- Humidity: 5% to 85% non-condensing
- CE label

Ordering information

The USS0202 will be customized according to your specific needs. Please provide a description of your equipment setup to our sales department to receive a configuration proposal.

Please contact your sales representative for detail (sales@newtec.eu)

This brochure is provided for information purposes only.



SHAPING THE FUTURE OF SATELLITE COMMUNICATIONS

Asia-Pacific MENA Europe **North America** South America China Tel: +32 3 780 65 00 Tel: +1 203 323-0042 Tel: +55 11 2092 6220 Tel: +65 6777 22 08 Tel: +86 10-823 18 730 Tel: +971 4 443 60 58 Fax: +32 3 780 65 49 Fax: +1 203 323-8406 Fax: +55 11 2093 3756 Fax: +65 6777 08 87 Fax: +86 10-823 18 731 Fax: +971 4 368 67 68